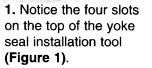
## INSTALLATION INSTRUCTIONS

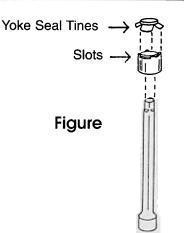
## YOKE SEAL INSTALLATION KIT for 350, 375, 700-R4, C4, AOD & AODE

KT3507 Yoke Seal Installation Kit (includes: 6 yoke seals and free installation tool) 35746YS Yoke Seal



Place the yoke seal tines down into the tool.

2. Insert the tool with yoke seal attached on the end of a 3/8" extension 6" long.

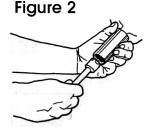




3. Now push the tool, with seal, into the yoke (Figure 2).

The tool will guide the yoke seal straight down the yoke.

**4.** Tap the end of your 3/8" extension with a hammer to make final set on the seal.



Part #35746YS, Yoke Seal is available individually wrapped as a single unit.